Georgia Institute of Technology Fiscal 2021 Operating Budget Summary

Report Overview

This document summarizes Georgia Tech's Fiscal 2021 operating budget. The figures in this document are based on the original budget as of July 1, 2020, which was the budget submitted and approved by the Board of Regents (BOR) of the University System of Georgia (USG). Excluded from this report are major capital projects and budgets of affiliate organizations such as the GT Foundation, GT Research Corporation, and GT Athletic Association.

Based on Generally Accepted Accounting Principles (GAAP), the Georgia Annual Appropriations Act, Georgia State Law, and BOR guidelines, Georgia Tech must separate its resources on a "fund accounting" basis. This dictates that certain revenues be segregated into separate funds for accountability purposes. Most of Georgia Tech's core activities are budgeted in "Resident Instruction," which includes not only instruction, but also, research, facilities, academic support, and student support functions. The six colleges and the interdisciplinary research institutes are budgeted in Resident Instruction (RI). In addition to RI there are separate funds for the following areas:

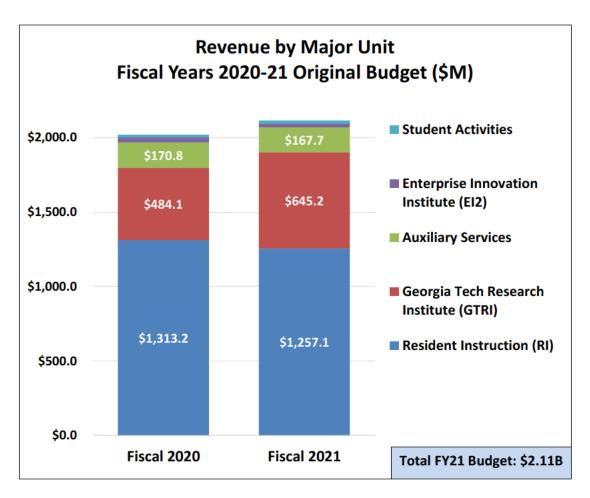
- Student activities –revenue from student fees
- Auxiliary services funded by fees and other earmarked revenue from businesslike operations
- Georgia Tech Research Institute and Enterprise Innovation Institute (GTRI and EI2) each with earmarked state funding and external sources. GTRI is Georgia Tech's applied research arm, and EI2 its public service and economic development organization.

See *Appendix A* for expanded definitions of Georgia Tech's major fund groups.

Total Institute Revenues

Georgia Tech's Fiscal 2021 revenue operating budget, excluding affiliate organizations and major capital projects, totals \$2.11 billion, summarized below and on the next page **by major unit**:

<u>Table 1</u>									
Georgia Tech Revenue by Major Unit									
Fiscal 2020 and 2021 Original Budget (\$M)									
Revenue Source Fiscal 2020 Fiscal 2021									
Resident Instruction (RI)	1,313.2	1,257.1							
Georgia Tech Research Institute (GTRI)	484.1	645.2							
Auxiliary Services	170.8	167.7							
Enterprise Innovation Institute (EI2)	34.4	24.5							
Student Activities	17.0	20.6							
Total Revenue Budget	2,019.5	2,115.0							



The major source of revenue for Georgia Tech is sponsored funding from grants and contracts (37%), followed by tuition, and state appropriations, as summarized in *Table 2* and the accompanying chart. The Departmental Sales and Services (DSS) category represents revenue generated by departments for services provided to the public, corporations, and other Georgia Tech departments. DSS includes revenue from non-credit, professional education courses.

Table 2									
Georgia Tech Revenue by Source									
Fiscal 2020 and 2021 Original Budget (\$M)									
Fiscal 2020 Fiscal 2021									
Sponsored Operations	\$683.1	34%	\$788.8	37%					
Student Tuition	412.0	20%	392.8	19%					
State Appropriations	360.6	18%	320.4	15%					
Overhead Recoveries - Grants & Contracts	237.7	12%	291.3	14%					
Other Revenues	69.7	3%	66.4	3%					
Departmental Sales and Services	68.6	3%	67.1	3%					
Student Activities	17.0	1%	20.6	1%					
Auxiliary Services	170.8	8%	167.7	8%					
Total Georgia Tech Revenue	\$2,019.5	100%	\$2,115.0	100%					

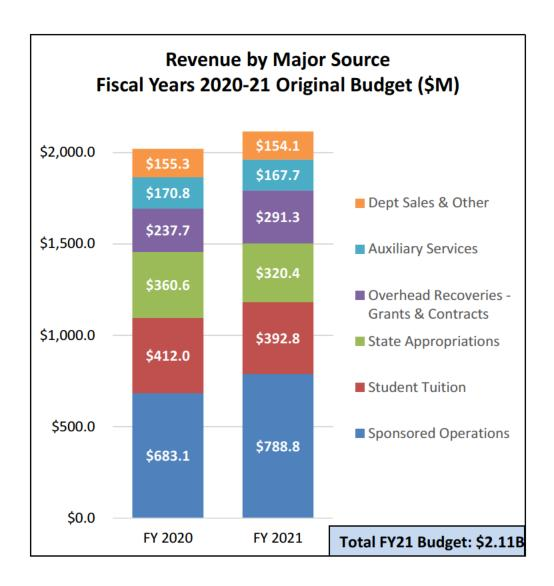


Table 3 below combines Tables 1 and 2, with major units in rows and funding sources in columns. The next section of this document focuses on the "Resident Instruction/General" total of \$828.8 million.

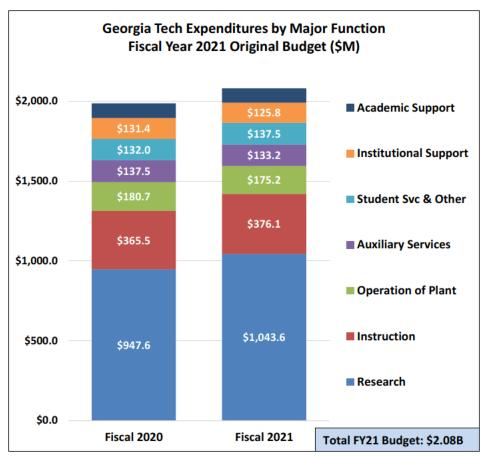
Major Program Area	State	Other General	Subtotal - General	Dept Sales & Svc	1	Auxiliary & Stdnt Acts	
Resident Instruction	\$305.4	\$523.4	\$828.8	\$55.0	\$373.3	\$ -	\$1,257.1
GT Research Institute (GTRI)	5.5	225.5	231.0	8.6	405.5	-	645.1
Enterprise Innov Institute	9.5	1.5	11.0	3.5	10.0	-	24.5
Total Education & General	\$320.4	\$750.4	\$1,070.8	\$67.1	\$788.8		\$1,926.7
Auxiliary & Student Activities						188.3	188.3
TOTAL BUDGET	\$320.4	\$750.4	\$1,070.8	\$67.1	\$788.8	\$188.3	\$2,115.0

<u>NOTE</u>: See Table 6 for a breakdown of the Resident Instruction/General total of \$828.8 million. Appendix B contains more detail of Institute revenue and expenditures.

Total Institute Expenditures

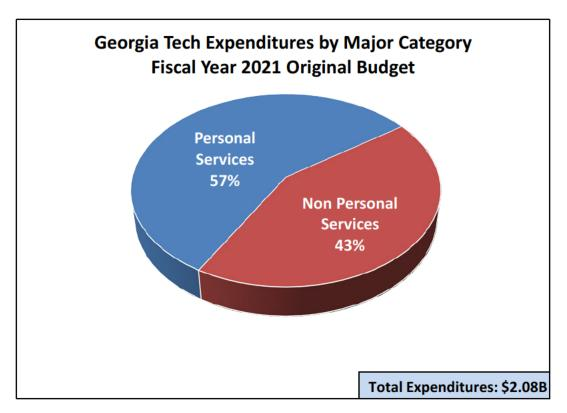
Georgia Tech's expenditures are presented by the functional categories defined by the U.S. Department of Education's Integrated Postsecondary Education Data System (IPEDS), shown in *Table 4* and the accompanying chart. Total budgeted revenues for Georgia Tech exceed expenditures because Auxiliary Services must reserve surpluses for its future capital requirements, covered solely by revenues generated by these enterprises.

Table 4									
Georgia Tech Expenditures by Function									
Fiscal 2020 and 2021 Original Budget (\$M)									
	Fiscal 2020 Fiscal 2021								
Academic Areas:									
Research	\$947.6	48%	\$ 1,043.57	50%					
Instruction	365.5	18%	376.1	18%					
Public Service	34.6	2%	30.9	1%					
Academic Support	91.5	5%	89.1	4%					
Scholarships & Fellowships	50.5	3%	52.3	3%					
Subtotal - Academic Areas	\$1,489.7	75%	\$1,591.9	77%					
Student and Campus Support Areas:									
Student Services	46.9	2%	54.3	3%					
Institutional Support	131.4	7%	125.8	6%					
Operation of Plant	180.7	9%	175.2	8%					
Auxiliary Services	137.5	7%	133.2	6%					
Subtotal - Support Areas	\$496.5	25%	\$488.6	23%					
Total Expenditures	\$1,986.2	100%	\$2,080.5	100%					



The expenditure budget is also broken down by **object of expenditure category** shown in Table 5 and the accompanying chart:

<u>Table 5</u> Georgia Tech Expenditures by Major Expenditure Category Fiscal 2020 and 2021 Original Budget (\$M)									
	Fiscal 2020 Fiscal 2021								
Personal Services	\$1,102.6	56%	\$1,182.7	57%					
Non Personal Services	\$883.6	44%	\$897.8	43%					
Total Expenditures	\$1,986.2	100%	\$2,080.5	100%					



General Operating Budget Summary

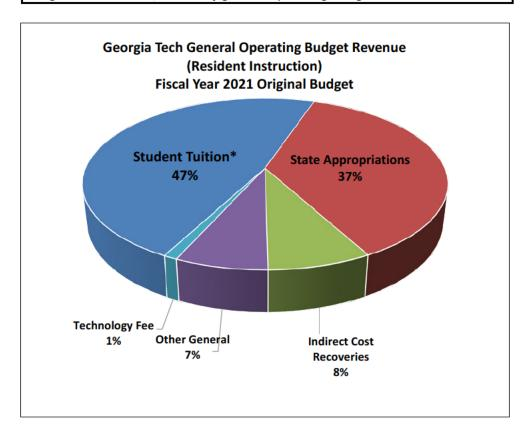
General Operating Revenue

As explained on the first page, the state-designated term "Resident Instruction" applies to Georgia Tech's core operations excluding GTRI, EI2, Auxiliary Enterprises, and Student Activities. The General Operating Budget is comprised of the portion of Resident Instruction not funded through sponsored and departmental sales (earned) funding. The General Operating budget includes all colleges, interdisciplinary research organizations, facilities operations and maintenance, student support, and administrative support functions. The President has extensive discretion in allocating these funds, subject to state limitations, and this \$828.8M portion of the budget is the major focus of internal Institute budget planning. The General Operating Budget revenues and expenditures are summarized below in Tables 6 and 7 and the accompanying charts. As shown, 84% of this portion of Georgia Tech's budget is funded by student tuition and state appropriations.

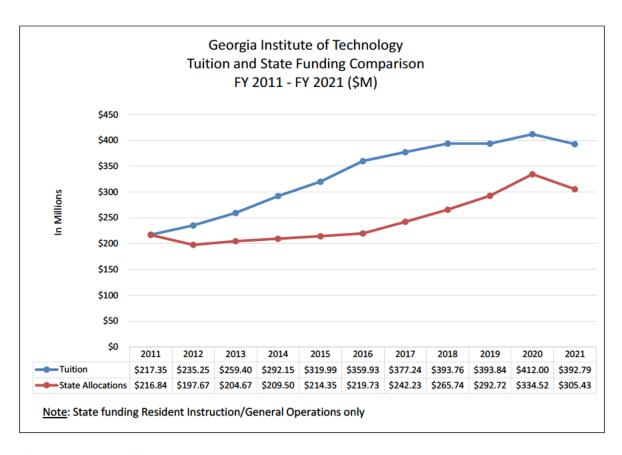
Table 6
Georgia Institute of Technology
General Operating Budget (Resident Instruction)
Fiscal 2021 Revenue Summary (\$M)

	FY21 Original Budget(\$M)	% Distrib
Student Tuition*	\$392.8	47%
State Appropriations	305.4	37%
Indirect Cost Recoveries	64.2	8%
Other General	57.8	7%
Technology Fee	8.6	1%
Total General Operating Budget		
Revenue	\$828.8	100%

^{*} Includes tuition paid by sponsors (\$37.2M), online masters (\$34.2M) and distance education tuition (\$11.4M). "General tuition" excluding these categories = \$309.7M, or 37% of general operating budget.



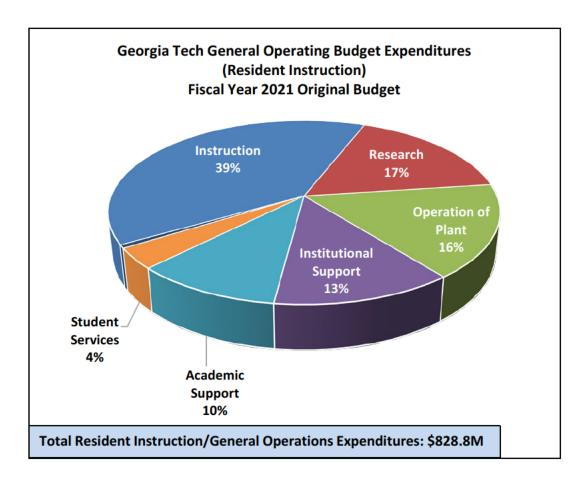
The portion of the General Operating budget funded by tuition in comparison to state funding has shifted greatly over the past ten years. The following chart shows that state funding exceeded tuition until Fiscal 2011, when the lines met for the first time, following three years of state budget reductions.



General Operating Expenditures

For the general operating budget, the principal expenditure category is instruction, following by research and plant operations. The plant operations funding supports all other functions, with the research program requiring high levels of square footage and utility costs. The plant operations program also includes the Institute's lease costs supporting largely the instruction and research functions. Nearly all of the instructional portion of the General Operating budget is held by the six colleges, while research activities are split between the colleges and the interdisciplinary research institutes.

ruction) M) al % of 1) Total
M) al % of
al % of
1) Total
.7 39%
.5 17%
.9 16%
.8 13%
.1 10%
.1 4%
.8 1%
.8 100%



How Georgia Tech's Annual Funding Is Determined

Georgia Tech's funding is heavily determined by the State of Georgia's and the University System of Georgia's funding processes, as outlined in this section.

<u>State Allocations</u>: Most state funding for higher education appropriated by the General Assembly to the University System of Georgia (USG) is based on a funding formula principally determined by student enrollment. The enrollment figures are categorized as follows:

- Level of students lower level (freshmen/sophomores), upper level (juniors/seniors), and graduate
- Students' course of study as assigned to "groups," designed to reflect the assumed cost of educating students (class size, labs required, etc.).

Each January the Governor submits a proposed budget to the Legislature, which includes formula and other funding for the USG. The Governor may or may not recommend full funding of the formula, and the General Assembly considers his recommendations as it reviews the state budget proposal.

The General Assembly approves state funding via the Annual Appropriations Act. These funds are principally intended to cover a portion of state institutions' instructional costs for Georgia residents, with the balance coming from tuition and other sources. The Legislature approves funding for the entire USG, and the BOR then allocates funding to individual institutions. As part of the formula funding, the Legislature may approve appropriations for pay raises and increased fringe benefit costs, such as employee health insurance and retirement.

After the Legislature approves funding for the system via the Annual Appropriations Act, the Governor may veto individual line items, which are subject to override by the General Assembly. Following completion of the final Appropriations Act the Board of Regents (BOR) approves the allocations to individual USG schools. In FY2021 due to the on-going COVID-19 pandemic, additional state appropriations were not available to support the funding formula. Instead all state agencies, including BOR and Georgia Tech, had to reduce their state appropriations. The Resident Instruction portion of Georgia Tech State Appropriation budget was reduced by 8.7%. Besides formula funding, the Legislature earmarks funds for specific programs, such as funding for the Georgia Tech Research Institute (GTRI) and the Enterprise Innovation Institute (EI2). Both GTRI and EI2 state appropriation budgets were reduced in FY2021.

<u>Tuition and Fees</u>: Following the General Assembly's approval of the state budget, the BOR approves tuition and fee levels for Georgia Tech and other institutions by student classification – graduate, undergraduate, resident, and non-resident. In FY2021 the BOR did not adjust the tuition rates. At the same time the BOR determines institutions' mandatory fee levels based on recommendations from institutions' presidents. The President receives recommendations from the <u>Mandatory Student Fee Advisory Committee</u>, comprised of eight students and four faculty/staff.

The President approves the elective fees, which are paid by students on the basis of their optional utilization of services and facilities. These fees are then reported to the BOR for posting on their <u>website</u>. The BOR approves housing and dining fees and selected other non-mandatory fees, but the president approves most elective student fees including parking, laboratory, application, and other miscellaneous fees.

Other Revenue Generated by Georgia Tech: The balance of Georgia Tech's budget is generated from its own sources, including indirect cost ("overhead") revenue from grants and contracts. Various laws and regulations govern these revenue sources.

Georgia Tech's Major Fund Groups

- Resident Instruction (RI) is a designation established by the State of Georgia that includes Georgia Tech's colleges, interdisciplinary research centers, student support services, facilities operations and maintenance, and major administrative functions.
- **Georgia Tech Research Institute (GTRI)** is the applied research and development arm of Georgia Tech. (http://www.gtri.gatech.edu/)
- Enterprise Innovation Institute (EI2) is Georgia Tech's economic development operation that "helps enterprises improve their competitiveness through the application of science, technology and innovation." (http://www.innovate.gatech.edu/)
- Student Activities functions include the Campus Recreation Center (CRC), the Student Center (SC), and student organizations. The student organizations include the Student Government Association, campus radio station, student newspaper, and clubs. These functions are principally funded through mandatory student fees and earned revenues such as fees paid by faculty and staff for use of the CRC and space rentals by the CRC and the Student Center.
- Auxiliary Services are Georgia Tech's business-like operations that cover operating costs through student
 and other fees. Included are Dining, Housing, Parking, Transportation, Health Services, the Buzz Card
 Center, retail operations, and telecommunications. All functions except telecommunications are part of
 Campus Services. (https://campusservices.gatech.edu/)

Georgia Institute of Technology FY 2021 Proposed Budget Total Institute - Revenue

	State Appropriation	Indirect Cost Recoveries	Student Tuition	Other General	Technology Fee	Sub-Total (Gen Oper)	Dept Sales & Services	Sponsored Operations	Student Activities	Total Budget
Revenue									00 00 00 00 00 00 00 00 00 00 00 00 00	
Resident Instruction	305,426,188	64,230,000	392,791,000	57,782,000	8,600,000	828,829,188	55,000,000	373,250,000		1,257,079,188
Georgia Tech Research Institute	5,490,643	225,553,337			000000000000000000000000000000000000000	231,043,980	8,599,335	405,508,335		645,151,650
Enterprise Innovation Institute	9,459,608	1,500,000			000000000000000000000000000000000000000	10,959,608	3,500,000	10,000,000		24,459,608
Student Activities									20,598,196	20,598,196
Total Education & General	320,376,439	291,283,337	392,791,000	57,782,000	8,600,000	1,070,832,776	67,099,335	788,758,335	20,598,196	1,947,288,642
Auxiliary Enterprises GT Main Campus							166,918,997			166,918,997
Telecommunications					••••••		778,181			778,181
Total Auxiliary Enterprises							167,697,178			167,697,178
Total Revenue	320,376,439	291,283,337	392,791,000	57,782,000	8,600,000	1,070,832,776	234,796,513	788,758,335	20,598,196	2,114,985,820

NOTES:

- This schedule provides a recap of Georgia Tech's entire Original Budget, excluding affiliate organizations such as the GT Foundation, the GT Alumni Association, and the GT Athletic Association.
- The major organizational units, which are segregated on GT's books as "funds," are shown across the rows, and the funding sources in the columns.
- The General Operations subtotals for the fund groups reflect the discretionary funding available to the Institute.
- The earmarked funding sources Departmental Sales and Services, Sponsored Operations (grants and contracts), and Student Activities and Auxiliary are all earmarked for specific uses.

Georgia Institute of Technology FY 2021 Proposed Budget Total Institute - Expenditures

	State Appropriation	Indirect Cost Recoveries	Student Tuition	Other General	Technology Fee	Sub-Total (Gen Oper)	Dept Sales & Services	Sponsored Operations	Student Activities	Total Budget
<u>Expenditures</u>										
Resident Instruction (w/ GTPE)	305,426,188	64,230,000	392,791,000	57,782,000	8,600,000	828,829,188	55,000,000	373,250,000		1,257,079,188
Georgia Tech Research Institute	5,490,643	225,553,337				231,043,980	8,599,335	405,508,335		645,151,650
Enterprise Innovation Institute	9,459,608	1,500,000				10,959,608	3,500,000	10,000,000		24,459,608
Student Activities									20,598,196	20,598,196
Total Education & General	320,376,439	291,283,337	392,791,000	57,782,000	8,600,000	1,070,832,776	67,099,335	788,758,335	20,598,196	1,947,288,642
Auxiliary Enterprises		80000000000000000000000000000000000000					132,394,275			132,394,275
GT Main Campus							152,594,275			132,394,273
Telecommunications							778,181			778,181
Total Auxiliary Enterprises		30 00 00 00 00 00 00 00 00 00 00 00 00 0			700000000000000000000000000000000000000		133,172,456			133,172,456
Total Expenditures	320,376,439	291,283,337	392,791,000	57,782,000	8,600,000	1,070,832,776	200,271,791	788,758,335	20,598,196	2,080,461,098

NOTE: Total budgeted revenues for Georgia Tech exceed expenditures because Auxiliary Services must reserve surpluses for its future capital requirements, covered solely by revenues generated by these enterprises.