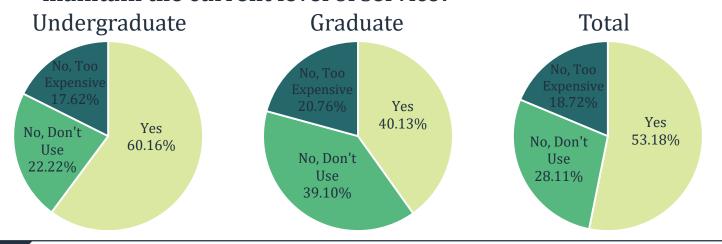
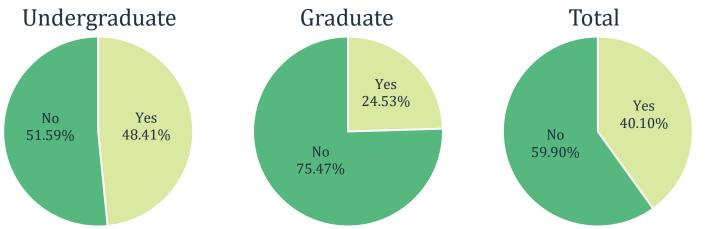
Transportation Fee Survey

This survey was made available to all current students (undergraduate and graduate) through the elections.gatech.edu site from January 23rd to January 28th. 3087 undergraduate and 1652 graduate students responded, representing a 21.89% and 16.83% turnout, respectively, based on Spring 2016 enrollment figures provided by the Office of Institutional Research and Planning as of January 28th, 2016.

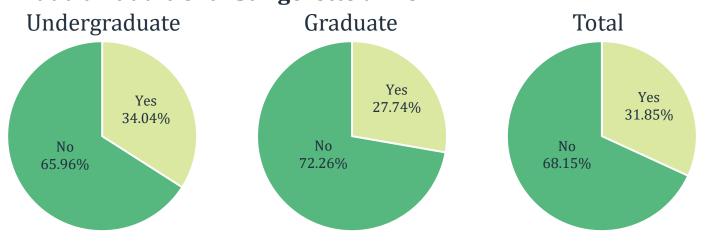
Would you support a \$2 increase in the Transportation Fee to maintain the current level of service?



Would you support a \$2 increase in the Transportation Fee to add an Express Bus between Clough and Tech Square?



Would you support a \$1 increase in the Transportation Fee to add an additional Stingerette driver?



Student Health Fee Survey

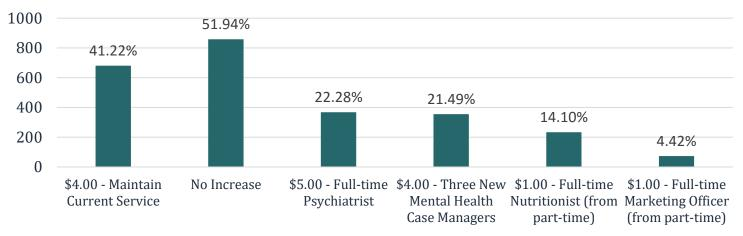
This survey was made available to all current students (undergraduate and graduate) through the elections gatech edu site from January 23rd to January 28th. 3087 undergraduate and 1652 graduate students responded, representing a 21.89% and 16.83% turnout, respectively, based on Spring 2016 enrollment figures provided by the Office of Institutional Research and Planning as of January 28th, 2016.

Please select the increases in the Student Health Fee that you would support. Select up to 5 answer choices.

Undergraduate



Graduate



Total

