

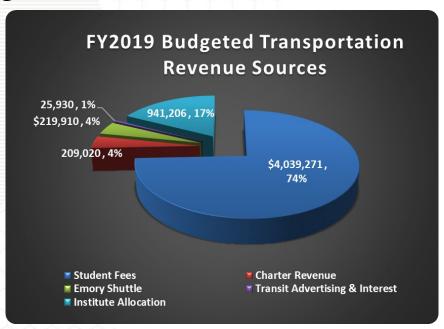
TRANSPORTATION FUNDING OVERVIEW



- Transportation Services is a self-supported auxiliary unit primarily funded by student fees.
- All enrolled students registered for four or more credit hours are required to pay Transportation fees
- Sources of Transportation revenue

include:

- Student Fees
- Institute Allocation (to support Stinger/Trolley Faculty/Staff ridership)
- Charter Revenue
- Emory Shuttle (supported by the Institute and Emory)
- Transit advertising



TRANSPORTATION SERVICES OVERVIEW



Transportation's Core Services include:

- Stinger Buses Four routes with 10 buses operating weekdays and two grocery shuttle buses on weekends.
- NARA/TEP Shuttle operates weekdays using a multipassenger van.
- Tech Trolley Five continuously running trolleys operating weekdays, and during reduced weekend hours.
- Midnight Rambler Shuttle Evening service 7 days a week during Fall and Spring semesters.
- Stingerette Student disability transport weekdays and afterhours transportation 7 days per week.
- Emory Shuttle Operates weekdays from/to Georgia Tech/Emory.
- Other Programs Carpool, BuzzBike, Zimride, Metro transit pass program.







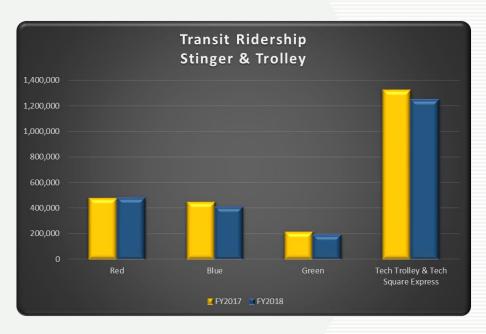
TRANSPORTATION SERVICES OVERVIEW, CONT.



- Emory Shuttle Operates weekdays from/to Georgia
 Tech/Emory
- Charter Rentals Services allow GT and community affiliates to charter buses/trolleys for transportation
- Other Programs Include -
 - Carpool and Rideshare (discounted permit pricing)
 - Zipcars (nine vehicles currently on campus)
 - Bike Share Program
 BuzzBike semester rentals (available per semester)
 City of Atlanta Relay Bikes 6 campus locations w/approximately 60 bikes
 - Metro Transit Pass Program
 Discounted passes for MARTA, GRTA Xpress, CobbLinc & Gwinnett County Transit

TRANSPORTATION RIDERSHIP







TRANSPORTATION CURRENT FEE/SERVICE



- FY2019 No Fee Increase
- Transportation Student Fees \$85 Fall/Spring & \$57
 Summer
- How FY2019 Fees were used:
 - Daily management & operation of transit services
 - Supported contractual obligations to include a 2.75% vendor rate increase
 - Continue expanded Stingerette nighttime services
 - Additional resources
 - Replaced GT vacant positions w/contractor
 - Eliminated Safe Ride fees

TRANSPORTATION HISTORICAL FEE LEVELS

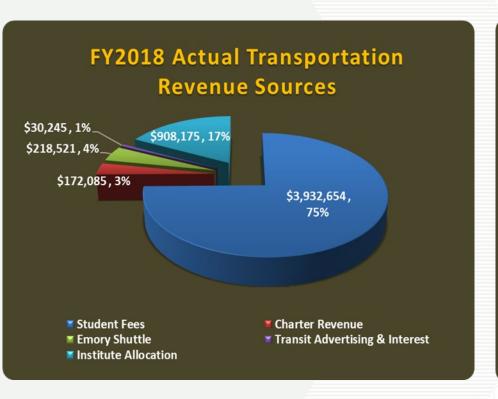


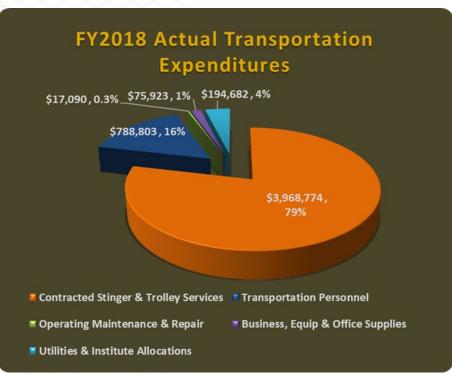


- FY2010-FY2019 \$13 (average 1.8% annually)
- Contractual
 obligations impact
 annual budget Average 3%
- Projected budget deficit current fiscal year

TRANSPORTATION'S REVENUE/EXPENDITURES

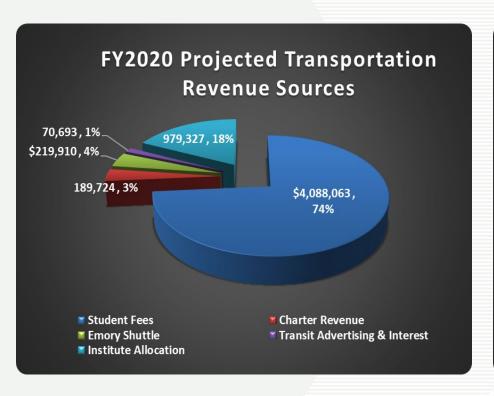


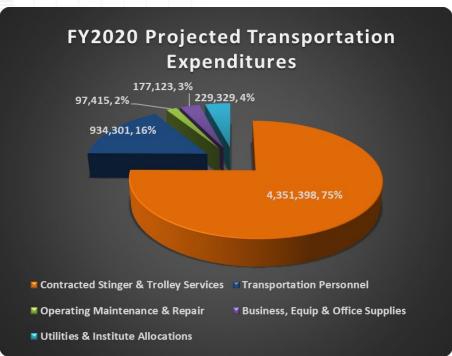




TRANSPORTATION'S FY2020 BUDGET







TRANSPORTATION COST CONTAINMENT



- Unit equipment changes for select routes based on ridership/service level
 - Based on ridership, adjusted Midnight Rambler vehicle to smaller unit (route previously serviced by Trolley; highest cost vehicle) – expected FY20 savings - \$38,333
 - For cost savings and service, converting summer Trolley to Stinger unit (Stinger provides better service reliability) – expected FY20 savings \$21,572
- Working to negotiate 0-1% fee increase from contractor projected savings \$89,690 - \$134,535
- Exploring financial partnerships with off-campus housing units to off-set transportation system operational costs; will add additional transit stops.

CHALLENGES & FUTURE INITIATIVES



Transportation's Challenges:

- Technology issues with GPS bus tracking
- Increased congestion on campus impacting service levels
- Age of fleet and missed service
- Trolley overcrowding during peak hours

Future Initiatives:

- Conducting Sector Study (Fall 2018)
- Begin new Transit RFP engage student leadership, faculty and staff campus stakeholders (Fall 2018)
- Install New GPS Tracking System on Buses/Trolleys (Spring 2019)
- Conduct Comprehensive Review of Transportation System (Fall 2019)



QUESTIONS